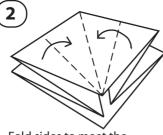
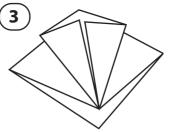


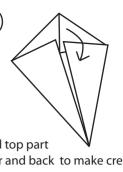
Fold where shown, then bring corners together to form the next shape.



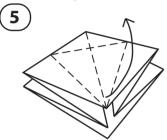
Fold sides to meet the middle.



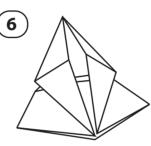
Turn over and repeat on other side.



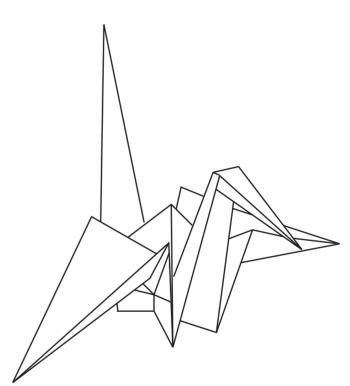
Fold top part over and back to make crease.



Flatten out, then pull bottom to the top.



Turn over and repeat on other side.



Turn over and repeat on other side.



Pull the bottom

tips up to form

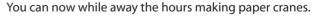
the head and

tail.

Fold sides to meet the middle.



Now fold the wings down.



Japanese legend states that if you make a thousand your wish will come true.

When you've got too many paper cuts to make any more you can check out what I'm doing at: www.richardsprojects.co.uk

